


DRAWER RUNNERS

DRAWER RUNNERS - FGV STREET





A premium worldwide brand associated with Roco Fittings for the past 25 years. FGV is built on quality & reliability.





DRAWER RUNNER KIT (H95) FGV TEN

R58XEAKF135X 350mm R58XEAKF140X 400mm R58XEAKF145X 450mm R58XEAKF150X 500mm R58XEAKF155X 550mm

550

DRAWER RUNNER KIT WITH GALLERY RAIL (H200) FGV TEN

R58XEAGF135X 350mm R58XEAGF140X 400mm R58XEAGF145X 450mm R58XEAGF150X 500mm R58XEAGF155X 500mm

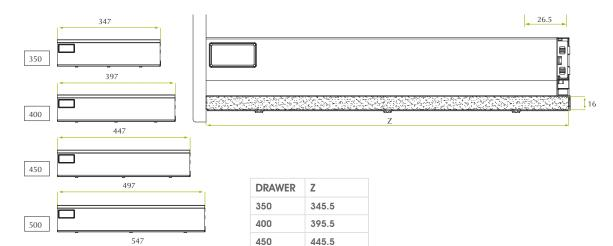




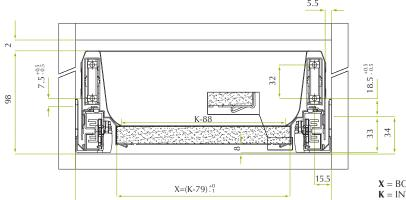




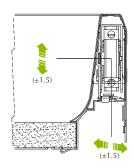
• TESTED TO 120,000 CYCLES



495.5



500



X = BOTTOM PANEL WIDTH

K = INTERNAL CABINET WIDTH

Z = BOTTOM PANEL LENGTH



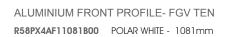


R58RX04F14500000 450mm R58RX04F15000000 500mm




FRONTAL BRACKETS FOR INTERNAL DRAWER - FGV TEN

R58AX4RF10000B00 ALU RAILING R58AX40F10000B00 STANDARD







SIDE PANEL - STEEL POLAR WHITE



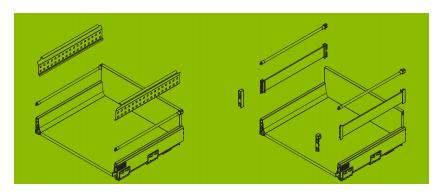


SIDE PANEL - STEEL POLAR WHITE - FGV TEN

R58SXMOF1450 450mm R58SXMOF1500 500mm

SIDE PANEL - CRYSTAL - WITH BRACKETS - FGV TEN

R58SXVMF1450 450mm R58SXVMF1500 500mm




FOR PRIME/EXCEL/STD/TEN/UNISET FGV RUNNERS

RAOP200 JIG



FGV TEN KIT UNDERSINK SOLUTION



R58XEAKF145X (H95) 450mm
2 SETS NEEDED FOR APPLICATION

 DRAWER RUNNER UNDERMOUNT

 PUSH TO OPEN - FGV

 R54N650H745P0000
 450mm


 R54N650H750P0000
 500mm






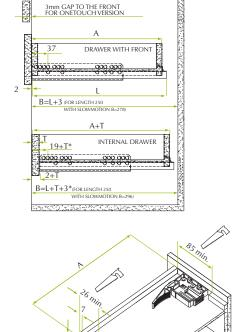


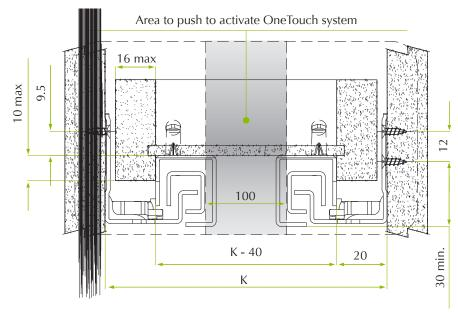






Drawer mounting & dimensions










SLOWMOTION ZETA ANYWAY SOFT CLOSE MECHANISM RETROFIT

Universal solution suitable for all Uniset Drawers and Standard Drawer Runners. The unit is symmetrical and reversible with an anti-lift system.

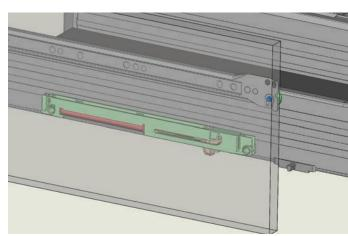






ZETA BRACKET FOR STANDARD DRAWER RUNNER TS RF59072S01Z000020

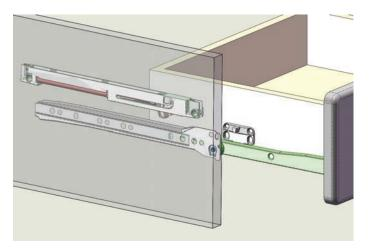
ZETA BRACKET FOR UNISET/METABOX RUNNERS RF59072D01Z000020



FGV UNISET DRAWER APPLICATION




TABLE SHOWING NUMBER OF SLOWMOTION ZETA ANYWAY RECOMMENDED:							
		BASE					
		300 350	400 450	500	600	700	800 900
	270	1	1	1	1	2	2
	300	1	1	1	1	2	2
王	350	1	1	1	1	2	2
DEPTH	400	1	1	1	1	2	2
_	450	1	1	1	2	2	2
	500	1	1	2	2	2	2
	550	1	1	2	2	2	2
	600	1	1	2	2	2	2



STANDARD FGV DRAWER RUNNER APPLICATION





DRAWER RUNNER WHITE - FGV

 RTS603WH
 1.2mm - 400mm

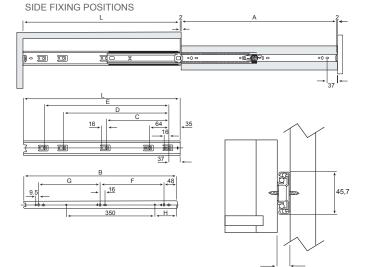
 RTS604WH
 1.2mm - 450mm

 RTS605WH
 1.2mm - 500mm

- Self Closing
- Dynamic load: 25kg
- 1.2mm thick
- Bottom mounting
- Tested to 50,000 cycles







RTS613 400mm BALL BEARING RUNNER FULL EXT (45MM)

RTS614 450mm BALL BEARING RUNNER FULL EXT (45MM)

RTS615 500mm BALL BEARING RUNNER FULL EXT (45MM)

- Full Extension
- Dynamic load: 45kg
- Side Fixing
- Unlocking Device
- Tested to 50,000 cycles

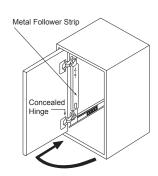


DRAWER INSTALLATION DIMENSIONS

L	Α	В	С	D	E	F	G	Н
300	300	295	224	-	-	96	128	-
350	350	345	224	-	-	128	128	-
400	400	395	224	288	-	160	160	-
450	450	445	224	352	-	160	192	81
500	500	495	224	352	416	192	224	-
550	550	545	224	352	416	224	224	-
600	600	595	224	352	480	256	256	-

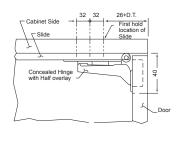


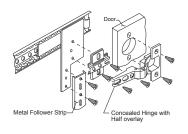
RHD450 450MM HIDE-AWAY DOOR SYSTEM Maximum slide-in depth 344mm Includes hinges Maximum door weight 5.5Kg Maximum door height 700mm Door thickness 16 to 20mm



RHD500 500MM HIDE-AWAY DOOR SYSTEM Maximum slide-in depth 394mm

Maximum side-in depin 394mm includes hinges Maximum door weight 5.5kg Maximum door height 700mm Door thickness 16 to 20mm







DRAWER RUNNERS - CABX





ECONOMICALLY SOURCED & PRICED RANGES OF HARDWARE FOR THE KITCHEN & FURNITURE INDUSTRIES

DRAWER RUNNER - WHITE

 ADRUN300MMWH
 1.2mm - 300mm

 ADRUN350MMWH
 1.2mm - 350mm

 ADRUN400MMWH
 1.2mm - 400mm

 ADRUN450MMWH
 1.2mm - 450mm

 ADRUN500MMWH
 1.2mm - 550mm

 ADRUN600MMWH
 1.2mm - 600mm

- · Self Closing
- Dynamic load: 20kg
- 1.2mm thick
- · Bottom mounting

ALDRUN500MMWH

• Tested to 30,000 cycles





0.9mm - 500mm

 ALDRUN300MMWH
 0.9mm - 300mm

 ALDRUN350MMWH
 0.9mm - 350mm

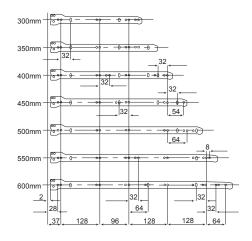
 ALDRUN400MMWH
 0.9mm - 400mm

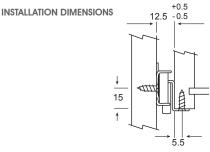
 ALDRUN450MMWH
 0.9mm - 450mm

- · Self Closing
- Dynamic load: 15kg
- 0.9mm thick
- Bottom mounting
- Tested to 30,000 cycles



SIDE FIXING POSITIONS









DRAWER RUNNER METABOX

 RMETABOX500150WH
 500x150mm White (1.0mm)

 RMETABOX50086WH
 500x86mm White (1.0mm)

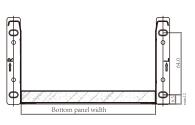
 RMETABOX450150WH
 450x150mm White (1.0mm)

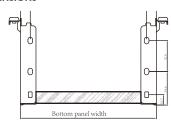
 RMETABOX45086WH
 450x86mm White (1.0mm)

- Self Closing
- Dynamic load: 25kg
- 1mm thick
- Tested to 30,000 cycles



INSTALLATION DIMENSIONS











BALL BEARING DRAWER RUNNER 27MM GALVANISED

 CBB27300GAL
 (27mm) - 300MM

 CBB27350GAL
 (27mm) - 350MM

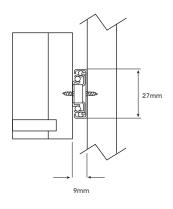
 CBB27400GAL
 (27mm) - 400MM

 CBB27450GAL
 (27mm) - 450MM

 CBB27500GAL
 (27mm) - 500MM

- Self Closing
- Dynamic load: 25kg
- Side fixing
- Tested to 30,000 cycles





BALL BEARING DRAWER RUNNER 35MM GALVANISED

 CBB35250GAL
 (35mm) - 250MM

 CBB35300GAL
 (35mm) - 300MM

 CBB35350GAL
 (35mm) - 350MM

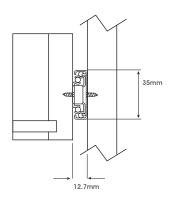
 CBB35400GAL
 (35mm) - 400MM

 CBB35450GAL
 (35mm) - 450MM

 CBB35500GAL
 (35mm) - 500MM

- Self Closing
- Dynamic load: 30kg
- Side fixing
- Tested to 30,000 cycles



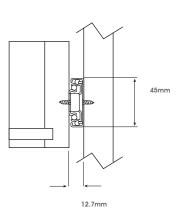


BALL BEARING DRAWER RUNNER 45MM GALVANISED

ABB250GAL 250mm ABB300GAL 300mm ABB350GAL 350mm ABB400GAL 400mm ABB450GAL 450mm ABB500GAL 500mm ABB550GAL 550mm ABB600GAL 600mm

- Self Closing
- Dynamic load: 35kg
- Side fixing
- Tested to 50,000 cycles











BALL BEARING DRAWER RUNNER SOFT CLOSING

RTS813 400mm

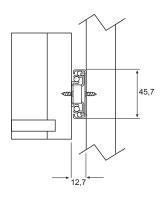
RTS814 450mm

RTS815 500mm

- Soft Closing
- Dynamic load: 35kg
- Side fixing
- Tested to 50,000 cycles









BALL BEARING DRAWER RUNNER

ONE TOUCH - PUSH TO OPEN

CBB400OT 400mm CBB450OT 450mm

CBB500OT 500mm

- Push to open
- Dynamic load: 35kg
- Side fixing
- Tested to 50,000 cycles

Cabinet's Depth

L1(min.)

322mm

372mm

472mm

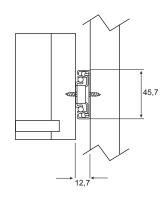
522mm

572mm

622mm







UNDER MOUNT DRAWER RUNNER SOFT CLOSING

ADH301D300	300mm
ADH301D350	350mm
ADH301D400	400mm
ADH301D450	450mm
ADH301D500	500mm
ADH301D550	550mm

- Soft Closing
- Dynamic load: 35kg
- Undermount
- Tested to 50,000 cycles





Drawer's Length

L

300mm

300mm

400mm

450mm

500mm

600mm



A SIDE VIEW **DRAWER HOLE LOCATION** 31 B-41 A